















#### Appealing to a Broad Range of Buyers

#### Farmer/Institutional Investor

- 655 irrigated acres
- Mostly under (low labor) pivot
- Snake River Water with in-river pumping station
- VFD pumps and booster for maximum efficiency
- 15,000 square foot, world class shop/storage on south end of property
- Projecting over \$1 million in annual farm commodity sales
- Producing over 4,000 tons of hay annually
- Snake River water is reliable with no delivery restrictions
- Multiple building sites suitable for a stately home manager's residence
  - Or purchase the stately river-front home from the Seller along with the farm (Separate Offering)

#### Hunter/Recreational

- Legacy hunting ranch with same owner for 35 years
- Upland, Waterfowl and Mule Deer Hunting opportunities on property and neighboring public lands
- Hunting lodge with bunk room, 2.5 baths and kitchen facilities readily sleeps five
- 5-month hunting season with exclusive access to neighboring lands
- Eligible for Mule Deer LOP
- Mourning Dove, Quail, Grey and Chukar partridge frequent the farm and neighboring sagebrush uplands
- Over 1 mile of Rabbit Creek runs through the property with multiple beaver ponds for jump shooting ducks
- Canada and Snow Geese frequent wheat and alfalfa on the property in late season
- Fishing in the Snake River from boat or bank
- Small Mouth Bass, Rainbow Trout, Sturgeon and Catfish are present in the Guffey Reach of the Snake River
- Several suitable locations for constructing boat ramp and docks (BTVA)
- 40 Minutes to Boise, Idaho's State Capital
- 20 Minutes to Nampa, the principal city of Canyon County, Idaho
- 5 Minutes to Murphy, the County Seat of Owyhee County

## Property Overview

The Snake River Ranch at Guffey, in Owyhee County, is an excellent opportunity for an investor or operator to acquire an up-to-date, Snake River water, row crop farm just 40 minutes from Idaho's Capital City – Boise. Currently, the farm is leased on a crop-share basis, providing a revenue of about \$350,000 -1/3 going to the owner and 2/3 going to the tenants.

Whether you are a farmer, investor, sportsman, or all three, you'll find the Snake River Ranch at Guffey is just the kind of place you've been looking for.

#### **Property Details**

Address	12887 Guffey Ln & 12620 Explorer Ln, Melba, ID
Property Type	Land
Land Size	±976 acres
Location	Melba Idaho
Parcels	Guffey Ln: RP01S02W340600 Explorer Ln: RP02S02W030001, RP02S02W023600, RP02S02W110600

Price \$13,500,000







## Snake River Ranch at Guffey



#### **Farming**

- The Class 2 to 4 soils can grow a broad variety of crops from Alfalfa, to beans, to potatoes and grains
- Multi Year FSA contract for Barley (86.7 acres) and corn (46 acres) with payments ranging from \$2,000 to \$4,000 annually, transfers to new owner
- Alfalfa Production up to 7 ton per acre annually
- Winter Wheat annual rotation on up to 20% of the farm. Winter wheat yields are 10,000 to 15,000 bu annually
- Once in contract the Seller will share the locally produced professional farm appraisal of the Property that provides further insight to the Offering

#### Soils

- The majority of the farmland is class 2 to 4 based on local standards
- The dry grazing is class 7
- There is a farmer leasing the property who's both capable and experienced in the operation of this Offering

#### Water

- Water for the Farmsteads comes from individual wells
- There is a deep, hot water well on the upper (southern) portion of the property
- The majority of the irrigation water is from private pumps on the Snake River and a water right of 7.98 cfs/2280.4 AFY. 2275 AFY is irrigation water with period of use during the year of 3/01 to 12/01. The remaining 5.4 AFY is stockwater with a year-round use period
- The water right use area is 488 acres, however the farm spreads water to additional acreage

### Snake River Ranch at Guffey



#### Hunting

- Hundreds of quail, in addition to chukar, Hungarian partridge and waterfowl inhabit the property and the BLM lands bordering the east side of the property
- Rabbit Creek transects the property north to south and provides resting areas for upland and waterfowl
- Mule deer frequent the property, coming from the public lands to the east. They split their time between the neighboring sage steppe, the watering holes on ranch and foraging in the farm fields



 The Snake River Ranch at Guffey has exclusive access to these lands as they are on the west side of Guffey Butte and difficult to access from public lands and roads

Total Acreage:	976.23
Irrigated Pivot Acreage (w/Water Rights):	451
Other Irrigated:	37
Dry Pasture/Recreation:	316.73
Farmstead:	5.25
Shop and Yard:	6.25
Additional Pivot (w/o/Water Rights):	155
Waste Ground:	5

# Buildings



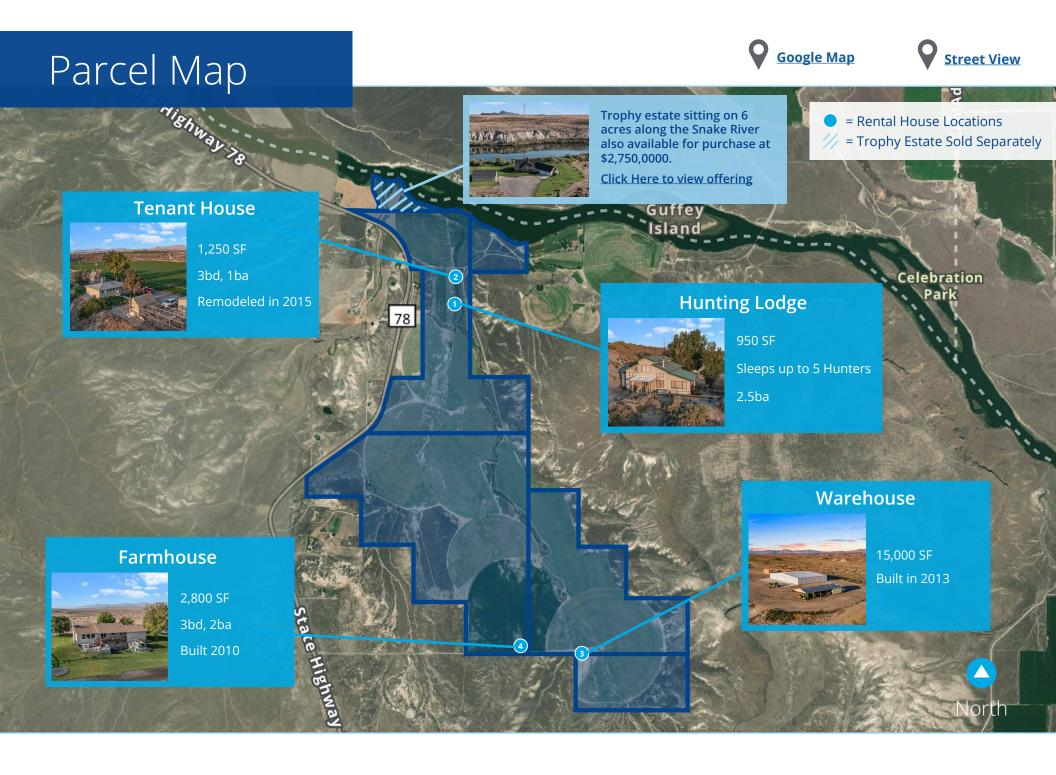








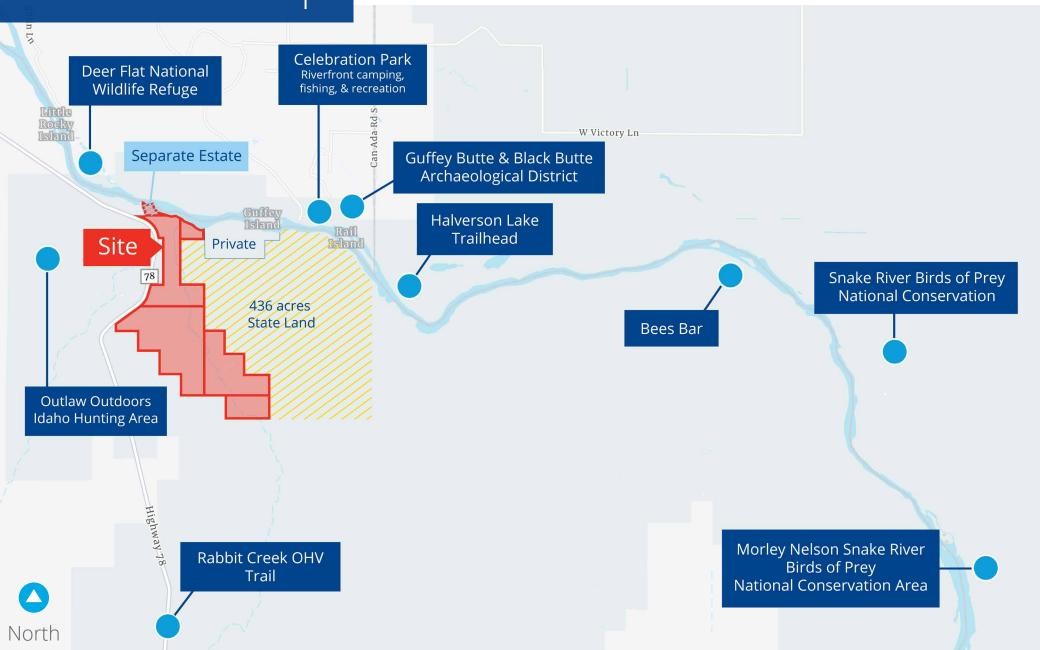














### Local Area Overview - Melba, ID

Melba is a small farming community, nestled in the Snake River Valley of Southwest Idaho. This town is surrounded by vast agricultural lands growing a diverse variety of crops which include potatoes, beans, sugar beets, onions, corn and grain. Known as The Seed Heart of America, Melba area farmers excel in growing seed crops for onions, carrots, peas, beans and sweet corn seed as well as alfalfa and clover.

Although small, the community offers all the amenities that people need, such as great public K-12 schools, a grocery store, restaurants, QRU facilities, a local fire district, medical and dental clinics. Major medical services and shopping malls are available 20 minutes away in nearby Nampa with excellent highway access.

This area is a sportsman's dream come true, due to the close proximity of fishing in streams, rivers and mountain lakes, camping, boating, hunting, hiking, horseback riding, snow and water skiing, and other sport opportunities.

Resource: <a href="mailto:cityofmelba.org">cityofmelba.org</a>

bestplaces.net



2022 population 571



Commute Time 29.5

Average



2022 Average
Household Income
\$97,668

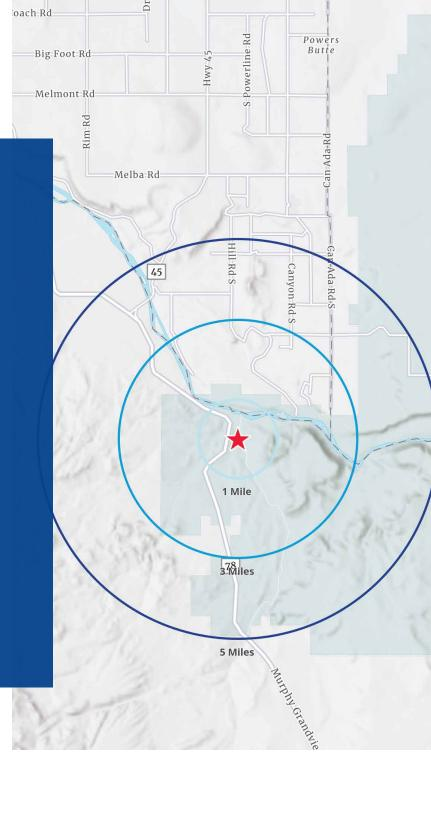


Median Age



# Demographics

	1 Mile	3 Miles	5 Miles
Population			
2022 Estimated Population	67	271	872
2027 Projected Population	69	277	892
2010 Census Population	64	258	827
Projected Change '22-'27	3.0%	2.2%	2.3%
Household			
2022 Estimated Households	16	89	324
2027 Projected Households	17	91	333
2010 Census Households	16	85	305
Historical Change '00-'22	14.3%	21.9%	24.6%
Income			
2022 Est. Average HH Income	\$81,666	\$86,321	\$94,414
2022 Est. Median HH Income	\$41,368	\$54,305	\$65,995
Misc.			
2022 Median Home Value	\$287,500	\$311,765	\$390,816
2020 Median Gross Rent	\$0	\$950	\$920
2022 Est. Labor Population Age 16+	30	121	355
2022 Est. Total Housing Expenditures	\$326,950	\$1,963,569	\$7,792,825





755 West Front Street, Suite 300 Boise, Idaho 83702 208 345 9000 colliers.com/idaho

Investment Opportunity | Offering Memorandum

Snake River Ranch at Guffey

12887 Guffey Ln. & 12620 Explorer Ln. Melba, ID 83641



This document has been prepared by Colliers for advertising and general information only. Colliers makes no guarantees, representations or warranties of any kind, expressed or implied, regarding the information including, but not limited to, warranties of content, accuracy and reliability. Any interested party should undertake their own inquiries as to the accuracy of the information. Colliers excludes unequivocally all inferred or implied terms, conditions and warranties arising out of this document and excludes all liability for loss and damages arising there from. This publication is the copyrighted property of Colliers and /or its licensor(s). © 2022. All rights reserved. This communication is not intended to cause or induce breach of an existing listing agreement. Colliers Treasure Valley, LLC.